



# Perceived workplace support and mental health, well-being and burnout among health care professionals during the COVID-19 pandemic: a cohort analysis

Imrana Siddiqui MBBS, Jaya Gupta MD, George Collett PhD, Iris McIntosh MBBS, Christina Komodromos BSc, Thomas Godec PhD, Sher Ng MB BChir, Carmela Maniero PhD, Sotiris Antoniou MRPharmS, Rehan Khan MD, Vikas Kapil PhD, Mohammed Y. Khanji PhD, Ajay K. Gupta PhD; for the CoPE-HCP clinical investigators

# **Abstract**

Background: Little is known about the relationship between workplace support and mental health and burnout among health care professionals (HCPs) during the COVID-19 pandemic. In this cohort study, we sought to evaluate the association between perceived level of (and changes to) workplace support and mental health and burnout among HCPs, and to identify what constitutes perceived effective workplace support.

Methods: Online surveys at baseline (July-September 2020) and follow-up 4 months later assessed the presence of generalized anxiety disorder (using the 7-item Generalized Anxiety Disorder scale [GAD-7]), clinical insomnia, major depressive disorder (using the 9-item Patient Health Questionnaire), burnout (emotional exhaustion and depersonalization) and mental well-being (using the Short Warwick-Edinburgh Mental Wellbeing Score). Both surveys assessed self-reported level of workplace support (single-item Likert scale). For baseline and follow-up, independently, we developed separate logistic regression models to evaluate the association of the level of workplace support (tricohotomized as unsupported, neither supported nor unsupported and supported) with mental health and burnout. We also developed linear regression models to evaluate the association between the change in perceived level of workplace support and the change in mental health scores from baseline and follow-up. We used thematic analyses on free-text entries of the baseline survey to evaluate what constitutes effective support.

**Results:** At baseline (n = 1422) and follow-up (n = 681), HCPs who felt supported had reduced risk of anxiety, depression, clinical insomnia, emotional exhaustion and depersonalization, compared with those who felt unsupported. Among those who responded to both surveys (n = 681), improved perceived level of workplace support over time was associated with significantly improved scores on measures of anxiety (adjusted  $\beta$  –0.13, 95% confidence interval [CI] –0.25 to –0.01), depression (adjusted  $\beta$  –0.17, 95% CI –0.29 to -0.04) and mental well-being (adjusted β 0.19, 95% Cl 0.10 to 0.29), independent of baseline level of support. We identified 5 themes constituting effective workplace support, namely concern or understanding for welfare, information, tangible qualities of the workplace, leadership and peer support.

Interpretation: We found a significant association between perceived level of (and changes in) workplace support and mental health and burnout of HCPs, and identified potential themes that constitute perceived workplace support. Collectively, these findings can inform changes in guidance and national policies to improve mental health and burnout among HCPs. Trial registration: ClinicalTrials.gov, no. NCT04433260

he COVID-19 pandemic has posed serious risks to the mental health of health care professionals (HCPs), which, if not addressed, will affect staffing and service provision in the future.<sup>1,2</sup> Their potential vulnerability to mental health issues could be explained by the unique challenges faced by them, including vicarious trauma,<sup>3</sup> moral injury<sup>4-7</sup> and increased risk of infection.<sup>8</sup> Long working hours, discrimination for working in hospitals and workplace practices may also be contributing factors.9 Results of metaanalyses and other studies have attested to this considerable toll, with high reported prevalence of anxiety (26.1%), 10 depression (24.0%)<sup>11</sup> and burnout (49.4%)<sup>12</sup> among HCPs during the pandemic. As such, high-quality research is needed to identify factors and strategies associated with improved mental health outcomes in HCPs.2

Competing interests: None declared.

This article has been peer reviewed.

Correspondence to: Ajay Gupta, ajay.gupta@gmul.ac.uk CMAJ Open 2023 February 28. DOI:10.9778/cmajo.20220191

© 2023 CMA Impact Inc. or its licensors CMAJ OPEN, 11(1) E191





Workplace support is one potential strategy. Regarding previous viral outbreaks, Brooks and colleagues endorsed the critical role of managers or employers in ensuring clear communication, supportive environments, specialized training, and psychological support systems.<sup>13</sup> Concerningly, a crosssectional survey of HCPs in the United Kingdom, conducted during the first wave of the COVID-19 pandemic in the UK (data collected between Mar. 30, 2020, and May 5, 2020), found that most respondents perceived the support for their well-being to be inadequate.<sup>14</sup> This study and other qualitative studies also highlight the perceived value of organizational support to the mental health of HCPs. 14-19 Some crosssectional quantitative studies support an association between workplace support and mental health among HCPs,20-24 but these studies are cross-sectional, 20-25 small, 21,25 offer a noncomprehensive assessment of mental health (neglecting issues such as burnout)<sup>20,22</sup> or only focus on qualitative or quantitative aspects of support. 15,16,20-25 Therefore, to inform national and global policy and workplace practices, robust, highquality studies using comprehensive mental health assessments of mental health over time are needed.<sup>26</sup>

In the current study (part of the COVID-19 and Physical and Emotional Well-being of Healthcare Professionals [CoPE-HCP] project),<sup>27</sup> we sought to evaluate the relationship between perceived workplace support and mental health, including generalized anxiety disorder (GAD), clinical insomnia, major depressive disorder (MDD), burnout (i.e., emotional exhaustion and depersonalization), and well-being during the pandemic. We also sought to evaluate whether change in perceived level of workplace support was associated with improved mental health and well-being over a 4-month period, and explore what workplace support HCPs want or have found helpful.

## **Methods**

## Study design and population

The protocol is published.<sup>27</sup> The study involved multiple online surveys, distributed to HCPs based in and outside of the UK. We included people aged 18 years or older who self-identified as HCP staff. Recruitment was facilitated by health service employers who invited employees by an email that contained a link to the survey (SurveyMonkey). Participants were those who responded to that invite.

Participants gave electronic consent for the baseline survey and, at the end of the survey, they were asked if they consented to receiving follow-up surveys. Further consent was given at the follow-up survey.

#### **Data collection**

We distributed the baseline survey in July 2020, and it was available to complete until September 2020. In the UK, this corresponded to the first wave of COVID-19. The baseline survey gathered information such as age, gender, ethnicity, relationship status, educational attainment and current mental health and physical health diagnosis (a multiple-choice closed-ended item) (Appendix 1, available at www.cmajopen.ca/content/11/1/E191/suppl/DC1).

We assessed our primary predictor, workplace support, by asking, "Do you think you received adequate support directly from your supervisors/line managers/direct employers? (Mark on scale, with 1 as no support and 10 as full and professional support)." We converted responses into 3 categories, labelled as "felt unsupported," (scores 1–3) "felt neither supported nor unsupported," (scores 4–6) and "felt supported" (scores 7–10). Those who felt unsupported served as the reference group in cross-sectional analyses. A subsequent free-text item elicited qualitative data about what support they found most helpful or felt would be helpful.

We distributed the follow-up survey at the end of December 2020 (about 4 months later, during the second peak of the pandemic in the UK) to those who completed the baseline assessment. It was available to complete until mid-March 2021. The follow-up survey included the same mental health assessments and assessment of level of workplace support (excluding the free-text item). For transparency, owing to an error in survey coding, the support item at follow-up provided a score between 0 and 100 (as opposed to 1–10, as in the baseline survey), which we similarly collapsed into a 3-level response (0–30, 31–60 and 61–100 being labelled as "felt unsupported," "felt neither supported nor unsupported" and "felt supported," respectively).

#### **Outcomes**

At each survey, we assessed for the presence of GAD (using the 7-item Generalized Anxiety Disorder scale [GAD-7]),<sup>28</sup> clinical insomnia (using the 7-item Insomnia Severity Index [ISI]),<sup>29</sup> MDD (using the 9-item Patient Health Questionnaire [PHQ-9]),<sup>30</sup> emotional exhaustion and depersonalization (using single respective 7-point scale items),<sup>31</sup> and mental well-being (Short Warwick-Edinburgh Mental Wellbeing Score [SWEMWBS]).<sup>32</sup>

A score of 10 or higher on the GAD-7 and PHQ-9 indicates the presence of GAD and MDD, respectively.<sup>28,30</sup> A score of 15 or higher on the ISI indicates insomnia.<sup>29</sup> A score of 4 or higher indicates burnout characterized by emotional exhaustion or depersonalization, for their respective scales.<sup>31</sup> A score of 21 or higher on the SWEMWBS indicates average-to-high well-being.<sup>32</sup>

## Statistical analysis

We conducted statistical analyses using STATA version 17.0. We compared baseline characteristics of participants who completed the baseline survey only with those who also completed the follow-up survey.

At each survey time point, we separately assessed for the cross-sectional association between the perceived level of support and the presence of GAD, clinical insomnia, MDD, medium-to-high mental well-being, emotional exhaustion, and depersonalization, according to validated cut-offs. We developed logistic regression models to estimate crude and adjusted odds ratios (ORs) with 95% confidence intervals (CIs) and global *p* values for trends across levels of support (compared with the reference category of feeling unsupported), adjusted for prespecified risk factors (age, gender,



time since COVID-19 peak in the participant's region, highest level of education, relationship status, number of people in household, currently diagnosed mental health condition [yes or no], currently diagnosed physical health condition [yes or no] and HCP role, including physicians, [reference group] health care assistants, nurses and midwives, and allied health professionals).

For the cohort analysis of those who responded to both baseline and follow-up surveys, we calculated the change in mental health and burnout by subtracting the baseline score from the follow-up score on the respective measures. We calculated changes in perceived workplace support by subtracting the baseline score from the follow-up score (follow-up score was rescaled by dividing by 10). We conducted separate unadjusted and adjusted (adjusted for collected risk factors and for perceived level of support at baseline) linear regression models to assess the association between the change in perceived level of workplace support and change in mental health and burnout scores over time.

## Thematic analysis

Four authors (J.G., I.S., I.M., C.K.) analyzed the free-text item using thematic analysis.<sup>33</sup> They analyzed responses inductively, meaning that no preselected themes were used to start with, and the analysis was data-driven. We collated the raw data into an Excel table and the 4 analysts familiarized themselves with the data. Initial codes were generated for each data entry, which were shared among the researchers before refining them into a coding dictionary. They excluded any data entries with limited detail on support type. They reviewed and amalgamated data entries and refined codes into key themes (based on salience and apparent importance to the participants) and subthemes to best describe the data.

#### **Ethics approval**

The study was approved by the Cambridge East Research Ethics Committee (20/EE/0166) and was registered in ClinicalTrials.gov (NCT04433260).

## Results

Overall, 1574 HCPs completed the baseline assessment and, among them, 744 (47.3%) responded to the follow-up survey (Figure 1, Table 1).

Most of the 1574 HCPs at baseline were based in the UK (n = 1321, 83.9%). Of those based outside the UK (n = 253, 16.1%), most were based in North America (37.2%) followed by Asia (34.4%) and Europe (17.4%). Reporting the non-UK country where they were based was optional; of the 202 respondents who reported this, 70 (34.7%) were in the United States, followed by 63 (31.2%) from India. A total of 30 different countries were represented among participants based outside the UK.

The characteristics of respondents who completed only the baseline survey (n = 830) were mostly similar to those who responded to both surveys (n = 744), except for significant differences in ethnicity, gender and number of people living in the household (Table 1). The baseline-only group

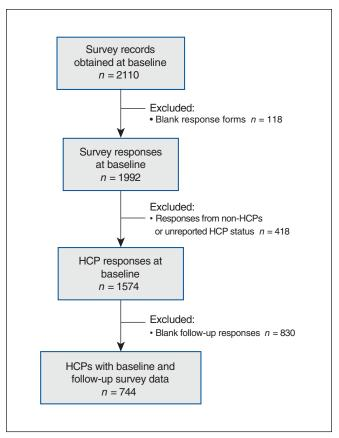


Figure 1: Study flowchart. Note: HCP = health care professional.

had relatively higher proportions of participants of Asian ethnicity, male gender and larger households (Table 1).

Mental health outcomes were not significantly different between baseline-only respondents and those who responded to both surveys (Table 1). At baseline (n=1574, specific number varies for each outcome), 284 (19.9%) of 1429 HCPs met the criteria for GAD, 228 (16.1%) of 1418 HCPs for clinical insomnia, 354 (24.7%) of 1434 HCPs for MDD, 580 (41.9%) of 1386 HCPs for emotional exhaustion, and 186 (13.4%) of 1386 HCPs for depersonalization. At follow-up (n=744, specific number varies for each outcome), we observed increased or sustained outcome rates for GAD (n=142 [19.9%] of 713), clinical insomnia (n=125 [17.6%] of 712), MDD (n=182 [25.5%] of 713), emotional exhaustion (n=282 [39.8%] of 708) and depersonalization (n=83 [11.7%] of 708).

## Perceived level of support at baseline and follow-up

Overall, 1422 participants provided valid data on perceived level of support at baseline and, of these, 681 provided similar data at follow-up. As per our predefined 3-level categories measuring perceived support, 689 (48.5%) respondents reported feeling supported at baseline, with similar observations made in the follow-up sample (n = 360, 52.9%); 312 (21.9%) participants in the baseline sample and 167 (24.5%) in the follow-up sample felt unsupported (Appendix 2, Supplementary Table 1 and Supplementary Figures 1–3, available





at www.cmajopen.ca/content/11/1/E191/suppl/DC1, for distribution of responses for both surveys and for the change in perceived support from baseline to follow-up).

Of the 1422 participants reporting level of support at baseline, a higher proportion of those who completed only the baseline survey (n = 741) reported feeling unsupported at baseline compared with participants who continued to follow-up (n = 681) (24.3% v. 19.4%), and a lower proportion of

baseline-only participants reported feeling supported at baseline, compared with participants who continued to follow-up (45.1% v. 52.1%) (p < 0.05).

# Relationship between support and mental health and burnout

At baseline, there was a statistically significant relationship between level of support and each mental health and burnout

	No. (%) of respondents			
Characteristic	All baseline n = 1574	Baseline only n = 830	Baseline and follow-up $n = 744$	p value
Age, yr				0.26
18–25	76 (4.8)	45 (5.4)	31 (4.2)	
26–35	390 (24.8)	215 (25.9)	175 (23.5)	
36–50	638 (40.5)	340 (41.0)	298 (40.1)	
51–60	372 (23.6)	187 (22.5)	185 (24.9)	
61–70	92 (5.8)	41 (4.9)	51 (6.9)	
> 70	6 (0.4)	2 (0.2)	4 (0.5)	
Ethnicity†				< 0.001
White	1027 (65.3)	440 (53.0)	587 (78.9)	
Asian	359 (22.8)	266 (32.0)	93 (12.5)	
Black	74 (4.7)	47 (5.7)	27 (3.6)	
Multiple ethnicities	48 (3.1)	29 (3.5)	19 (2.6)	
Other	39 (2.5)	27 (3.3)	12 (1.6)	
Prefer not to say	27 (1.7)	21 (2.5)	6 (0.81)	
Gender	, ,	,		< 0.001
Female	1105 (70.2)	543 (65.4)	562 (75.5)	
Male	447 (28.4)	269 (32.4)	178 (23.9)	
Prefer not to say	14 (0.9)	11 (1.3)	3 (0.4)	
Prefer to self-define	8 (0.5)	7 (0.8)	1 (0.1)	
Relationship status	, ,	,		0.95
Divorced	54 (3.4)	27 (3.3)	27 (3.6)	
Prefer not to say	46 (2.9)	25 (3.0)	21 (2.8)	
Married or living with partner or family	1048 (66.6)	552 (66.5)	496 (66.7)	
Other	52 (3.3)	30 (3.6)	22 (3.0)	
Single	374 (23.8)	196 (23.6)	178 (23.9)	
No. of people living in household				< 0.001
1	210 (13.3)	106 (12.8)	104 (14.0)	
2	487 (30.9)	235 (28.3)	252 (33.9)	
3–5	799 (50.8)	432 (52.1)	367 (49.3)	
≥ 6	78 (5.0)	57 (6.9)	21 (2.8)	
Highest level of education	,	. ,	. ,	0.32
GCSEs or A-levels‡	113 (7.2)	52 (6.3)	61 (8.2)	
Bachelor's or diploma	735 (46.7)	389 (46.9)	346 (46.5)	
Master's or PhD	613 (39.0)	323 (38.9)	290 (39.0)	
Other	113 (7.2)	66 (8.0)	47 (6.3)	



outcome (p for trends were all < 0.001, except for clinical insomnia, p = 0.013) (Figure 2). Compared with respondents who felt unsupported, those who felt supported were significantly less likely to meet the criteria for GAD (adjusted OR 0.42, 95% CI 0.30–0.60), clinical insomnia (adjusted OR 0.58,

95% CI 0.40–0.85), MDD (adjusted OR 0.42, 95% CI 0.30–0.59), emotional exhaustion (adjusted OR 0.35, 95% CI 0.26–0.46) and depersonalization (adjusted OR 0.42, 95% CI 0.28–0.64), and more likely to have medium-to-high mental well-being (adjusted OR 3.17, 95% CI 2.30–4.37).

	No. (%) of respondents			
Characteristic	All baseline n = 1574	Baseline only n = 830	Baseline and follow-up $n = 744$	p value*
Mental health and burnout§				
Major depressive disorder	354 (24.7)	172 (23.9)	182 (25.5)	0.46
Generalized anxiety disorder	284 (19.9)	142 (19.8)	142 (19.9)	0.97
Clinical insomnia	228 (16.1)	103 (14.6)	125 (17.6)	0.13
Emotional exhaustion	580 (41.9)	298 (44.0)	282 (39.8)	0.12
Depersonalization	186 (13.4)	103 (15.2)	83 (11.7)	0.06
Low mental well-being	349 (25.1)	173 (25.3)	176 (24.8)	0.84
Professional role¶				< 0.001
Medical doctors	651 (42.4)	390 (48.7)	261 (35.5)	
Health care assistants (including phlebotomists, porters, cleaners)	223 (14.5)	115 (14.4)	108 (14.7)	
Nurses or midwives	368 (23.9)	171 (21.4)	197 (26.8)	
Allied health care professionals	295 (19.2)	125 (15.6)	170 (23.1)	

Note: GCSE = General Certificate of Secondary Education.

<sup>¶</sup>A total of 1537 health care professionals reported their role; 801 completed only the baseline survey, 736 completed baseline and follow-up surveys.

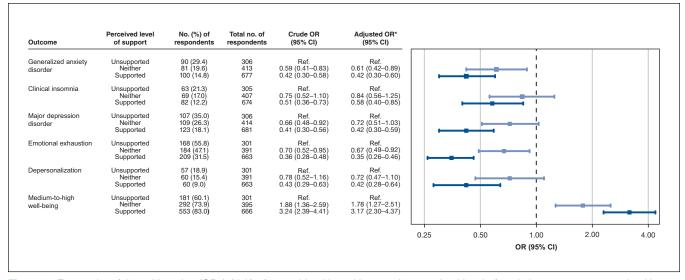


Figure 2: Forest plot of the odds ratios (ORs) (risk) of mental health and burnout by perceived level of workplace support among health care professionals at baseline (n = 1422). Note: CI = confidence interval, Ref. = reference category. \*Adjusted for age, gender, time elapsed since COVID-19 peak in subject's region, highest level of education, relationship status, number living in household, current mental health diagnosis, current physical health diagnosis and role.

<sup>\*</sup>ρ values from comparison of participants who completed only baseline survey with those who completed both baseline and follow-up surveys using χ².

<sup>†</sup>All demographic data are self-reported. The Asian category includes those who reported South Asian, Chinese and any other Asian background.

<sup>‡</sup>In the UK qualification tier system, GCSE is a general secondary certificate and A-levels are subject-based qualifications that can lead to university, further study, training or work. §The amount of missing data varied for each mental health outcome, as follows: 1434 participants (721 who completed only baseline survey and 713 who completed both baseline and follow-up) completed measure of major depressive disorder, 1429 (716 baseline only and 713 follow-up) completed measure of generalized anxiety disorder, 1418 (706 baseline only and 712 follow-up) completed measures of emotional exhaustion and depersonalization, and 1393 (684 baseline only and 709 follow-up) completed measure of well-being.



Based on 681 follow-up responses (Figure 3, median 4.9 mo after baseline survey), respondents who felt supported were significantly less likely to have clinical insomnia (adjusted OR 0.46, 95% CI 0.27-0.79), MDD (adjusted OR 0.44, 95% CI 0.28-0.69), emotional exhaustion (adjusted OR 0.45, 95% CI 0.30-0.68) and depersonalization (adjusted OR 0.31, 95% CI 0.19-0.50), and more likely to have medium-to-high mental well-being (adjusted OR 2.63, 95% CI 1.69-4.09), than those who felt unsupported. We observed a 39% reduction in the odds of meeting the criteria for GAD (adjusted OR 0.61, 95% CI 0.37-1.01) when comparing HCPs who felt supported with those who felt unsupported.

## Change in level of workplace support and improvement in mental health outcomes over time

Among respondents with both baseline and follow-up data

(n = 681), we observed consistent associations between the change in perceived level of support and the change in scores on some, but not all, mental health outcomes (Table 2). Separate adjusted linear regression models showed that a whole unit increase in change in perceived level of support (i.e., an increase of 1 on a scale ranging from –9.9 to 10.0) was inversely associated with a change in GAD-7 (β –0.13, 95% CI –0.25 to –0.01) and PHQ-9 scores (β –0.17, 95% CI –0.29 to -0.04), and positively associated with a change in SWEM-WBS scores (β 0.19, 95% CI 0.10 to 0.29). We did not observe any significant associations between change in perceived level of support and the change in ISI (p = 0.067) or emotional exhaustion and depersonalization scores (p = 0.139).

## What constitutes effective support?

We included 860 free-text entries in the thematic analysis of what qualities or aspects of workplace support are perceived as

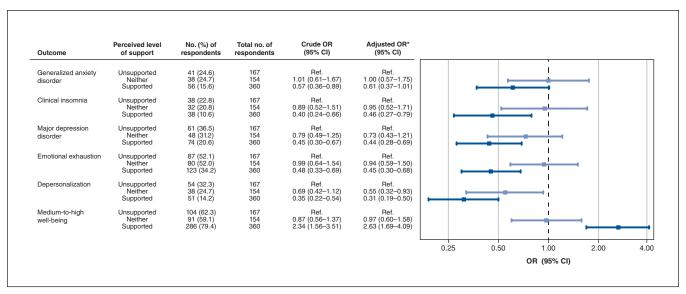


Figure 3: Forest plot of the odds ratio (ORs) (risk) of mental health and burnout by perceived level of workplace support among health care professionals at follow-up (n = 681). Note: CI = confidence interval, Ref. = reference category. \*Adjusted for age, gender, time elapsed since COVID-19 peak in subject's region, highest level of education, relationship status, number living in household, current mental health diagnosis, current physical health diagnosis and role.

Table 2: Linear regressions for the association between change in perceived level of support and change in mental health, burnout and well-being scores among health care professionals from baseline to follow-up

	Crude		Adjusted*	
Measure	β (95% CI)	p value	β (95% CI)	p value*
GAD-7	-0.10 (-0.21 to 0.01)	0.075	-0.13 (-0.25 to -0.01)	0.036
PHQ-9	-0.19 (-0.30 to -0.08)	0.001	-0.17 (-0.29 to -0.04)	0.008
ISI	-0.07 (-0.19 to 0.05)	0.226	-0.13 (-0.26 to 0.01)	0.067
EEDP2Q	-0.05 (-0.12 to 0.01)	0.112	-0.06 (-0.13 to 0.02)	0.139
SWEMWBS	0.17 (0.08 to 0.27)	< 0.001	0.19 (0.10 to 0.29)	< 0.001

Note: CI = confidence interval, EEDP2Q = emotional exhaustion and burnout scale, GAD-7 = 7-item Generalized Anxiety Disorder scale, ISI = Insomnia Severity Index, PHQ-9 = 9-item Patient Health Questionnaire, SWEMWBS = Short Warwick-Edinburgh Mental Wellbeing Score.

\*Adjusted for age, gender identity, education, relationship status, number living in household, currently diagnosed mental health condition, currently diagnosed physical health condition, role (medical doctor v. health care assistants, nurses, and allied health professionals), and baseline level of support.



most helpful. We identified 5 overarching themes, namely concern or recognition regarding welfare, information, tangible qualities of the workplace, leadership and peer support (Table 3).

## Interpretation

We found that, during the pandemic, HCPs who felt supported at baseline (v. those who felt unsupported) had a significantly lower risk of GAD, clinical insomnia, MDD, emotional exhaustion, depersonalization and low mental wellbeing. We also observed this trend at follow-up 4 months after baseline, showing the consistency and reliability of these findings. Improvement in perceived support was significantly associated with improved GAD, MDD and well-being scores (independent of baseline perceived level of support), but not for insomnia or burnout. Our qualitative results illustrated what qualities of workplace support were perceived to be helpful during the pandemic, which can inform the design of intervention studies to establish a causal relationship between workplace support and mental health.

This study builds on and validates previous cross-sectional studies that have shown associations between workplace support and mental health outcomes in HCPs during the COVID-19 pandemic<sup>20-22</sup> and previous outbreaks.<sup>34</sup> A small cohort study in routine work environment showed that level of coworker and managerial support was inversely associated with general mental distress.<sup>35</sup> Our study builds on this, as we observed strong associations between changes in workplace support and changes in mental health and well-being scores over time. Either improved or diminished levels of workplace support could be driving this association.

Most policy and guidance suggests that improving work-place support could benefit general mental health, and our findings support this regarding depression, anxiety, and well-being among HCPs. 36,37 Although we observed a trend for reduced insomnia and burnout scores with improved perceived support over time, these associations were nonsignificant, which highlights the relevance of changes in workplace support to distinct mental health issues. Workplace factors not accounted for in this analysis (e.g., long working hours) could be more likely to affect burnout and insomnia.

Table 3 (part 1 of 2): Workplace support themes		
Theme	Description	Quotes
Concern or understanding for welfare	Genuine concern for welfare.  • Respondents valued managers who listened and left staff feeling understood and with consistent support.	"Direct check in. How am I doing, and actually listen to the answer. I have been left to get on with it, with a few platitudes 'Oh its hard."  "Would have wanted more recognition from management about
	A few respondents cited check-ins and appropriate training from original line managers as being important to their mental	impact and repercussions of redeployment but support from colleagues was good within the team."
	health when redeployed.	"I had no contact with my original team during my redeployment, I found this very stressful which increased my anxiety."
	Flexibility and understanding.  Respondents appreciated managers who were understanding and flexible of personal circumstances (e.g., amended working arrangements because of child care, school times, shielded family members, personal anxiety and stress).	"Better understanding of peoples personal situations. I am a full-time unpaid carer for partner who was told to shield for 12 weeks. Due to his condition (a traumatic brain injury and epilepsy) I was unable to leave him unsupervised for long periods of time as his seizures are fatal and in the event of one he needs medication administered to him to save his life I requested to be able to work from home due these extenuating circumstances which was denied which caused me and my partner extreme stress I think it needs to be looked at as a case by case basis and not as a staffing level or need as a whole."
Psychological support.  One-on-one confidential counselling or access to clinical psychologist was cited as useful for respondents' mental health.	"Well-being support with a named psychologist allocated to our team right from the start."	
	useful for respondents' mental health.	"I would have wanted one-on-one therapy sessions with an external professional. We were offered these with our own psychology department free of charge though I often work closely with these individuals."
Information	Communication Respondents requested regular, clear, consistent and transparent communication and updates, sent in a timely manner. Respondents sometimes cited daily staff briefings, regular bulletins and daily huddles	"I found it really helpful to have daily or twice weekly staff team briefings with updates on PPE, procedures, etc., and a chance to ask questions. In the early part of the pandemic, one of the most stressful things was the sheer volume of information coming at us and constant changes to what we should be doing, what PPE we needed in which area, etc."
	as being useful modes of communication.	"Better communication — it felt like as a nurse being redeployed that we were deliberately kept in the dark about operations surrounding COVID-19 as the trust management were more paranoid about details being leaked to the press than staff welfare."



#### Research

Theme	Description	Quotes
Tangible qualities of the workplace	Adequate staffing     Several comments described ensuring adequate staffing in response to staff sicknesses or heightened workload.	"Not sure. Managing staff shortages was difficult and extra work needed. Now we have burnout from covering."
	PPE and safety • Respondents commonly reported training in how to use PPE, safety protocols (e.g., social distancing), regular testing and access to appropriate PPE.	"At the beginning of the pandemic, the PPE was rationed strictly and that caused a lot of anxiety. Those initial contacts with patient meant those staff member developed symptoms and got ill. This caused a lot of anxiety. I fortunately had annual leave for a week and when I got back to work. The PPE was fully available and in use appropriately. Scrubs were a problem especially plus sizes, not available."
	Financial support  Respondents described other types of financial support (e.g., free lunches, free parking so HCPs can drive and avoid public transport).	"Most helpful — being able to drive to and park at work. Food provided at work."  "Free meals because there was no food in the shops and also I was so tired after my shift, I couldn't cook. Not having to wash my uniform. I know my manager was doing her best to keep the unit staffed and as safe as possible."
	Work-from-home support  • A few HCPs described support (in terms of IT equipment, software support to facilitate working from home as being important.	"Not to have to pay back hours lost trying to work from home without necessary equipment needed to enable me to work from home effectively. Necessary equipment should have been provided."
Leadership	Visibility  • Staff felt there was a lack of senior managerial presence on the ground. As a result, patient-facing staff felt uncared for, disconnected with decision-makers and that they lacked genuine understanding of the difficulties experienced.	"Felt top senior management/directors were not visible during the peak and now — highlighting a big disconnect between the realities of working on the shop floor and those making the decisions."
	Available or approachable     Some respondents expressed gratitude for the approachability of their managers or supervisors.     Some respondents reported being glad that supervisors were available to help, or described the availability of well-being support services.	"Most helpful was having a manager who was always available and actively trying to improve the situation for us all, thinking of things to change before it needed changing, etc. Very grateful."
	Reassurance • Some respondents highlighted the importance of receiving reassurance from their managers regarding tasks and patient care, and regarding redeployment or job security.	"I work in intensive care. We were told 'to keep patients alive and anything you do extra is a bonus.' This was very comforting to me as I know I will always do my best and more to reach on everything but was this statement by our matron made me feel I could do my job to the best of my ability and not live with the guilt that I hadn't reached on certain things."
	Better support for managers  • Some participants who were managers themselves felt there was no one to manage or support them.	"I am a partner and senior manager. At the height of the crisis, there was no one to talk to about it. I and the other partners were constantly having to support the staff team. But there was no one for us to go to."
Peer support	Peer support Respondents described peer support as helpful and comprising a sense of camaraderie, solidarity, unity and being open with each other.	"We are a team of 12 working in a bubble. At the height of the pandemic, we split into 2 teams and working alternate weeks. increased workload and very stressful but we all supported each other and ensured we were all coping!"
	<ul> <li>Some participants appreciated eating lunch together with their teams and having informal discussions regarding emotional support. More formal modes of discussion included Balint groups, in a couple cases.</li> </ul>	"Meal times were really important. Meals were free and my manager ensured we all went together and ate lunch together. This seemed to brighten the day and we tried not to talk about work at lunch time. For other team members, she also requested they go back to the office before home time to have a debrief."



Our qualitative findings are consistent with previous guidance for health care systems. The World Health Organization has advised how HCPs and their managers can promote their psychosocial well-being during the COVID-19 pandemic, including care of basic needs, up-to-date staff communication, buddy systems, psychological first aid and staff access to mental health support services.<sup>36</sup> Our findings also mirror previous reviews that showed that clear communication through horizontal (peer-to-peer) and vertical (manager-to-employee) networks can buffer against the psychological impact of disease outbreaks and epidemics.<sup>26</sup> Many participants reported that daily updates were useful as a means of support. In the UK, Enabling Quality Improvement in Practice (https://equiptow erhamlets.nhs.uk/) encourages embedding daily huddles into work practice for safety and improvement; we suggest these daily huddles include a mental well-being check-in element.

#### Limitations

We collected data between July and December 2020, at the trough and second peak of the COVID-19 pandemic in the UK, respectively. Although the pandemic is ongoing, our findings remain relevant owing to the fluctuating levels of cases and persistent mental health burden for HCPs. Although we accounted for the time since the COVID-19 peak in participants' regions, non-UK participants may have experienced different public health policies, which may be a confounder. Our survey was conducted online, which could potentially create selection bias. Respondents may not be representative of all HCPs (e.g., female and white HCPs were more likely to respond at follow-up). However, our observed rates of mental health outcomes were similar to other large surveys in the UK's general population,<sup>38</sup> and we did not observe significant differences on mental health measures between baseline-only and follow-up participants. Therefore, we anticipate our findings to be generalizable to the health care workforce, regardless of possible self-selection bias. Bidirectionality remains relevant, despite reporting data at 2 time points; HCPs with lower mental health scores may perceive workplace support to be lower because their needs are greater. Related to this, our measure of perceived workplace support is not validated. As such, it is uncertain whether this measure objectively assesses changes in workplace support, and what specific aspects of support are involved. Researchers can draw on these findings to improve the design of studies evaluating the associations between workplace support and mental health over time. Finally, most free-text responses were generated using a double-barrelled question asking what support was useful and what was desired. This does not invalidate the themes, but we were unable to concretely distinguish between what support was helpful and what was lacking.

#### Conclusion

We found consistent associations between perceived level of workplace support and the mental health and well-being of HCPs during the COVID-19 pandemic. Improvement in the level of perceived workplace support was associated with improved anxiety, depression and well-being scores over time but not insomnia or burnout scores. Further studies are required to understand the workplace factors associated with insomnia and burnout among HCPs during the pandemic, to understand the causal relationship between perceived workplace support and mental health among HCPs and to verify whether improved or diminished workplace support drives the association between workplace support and changes in mental health. Our findings could inform important changes in guidance and national policies targeted at improving mental well-being among HCPs during current and future pandemics.

#### References

- Stuijfzand S, Deforges C, Sandoz V, et al. Psychological impact of an epidemic/ pandemic on the mental health of healthcare professionals: a rapid review. BMC Public Health 2020;20:1230.
- Holmes EA, O'Connor RC, Perry VH, et al. Multidisciplinary research priorities for the COVID-19 pandemic: a call for action for mental health science. *Lancet Psychiatry* 2020;7:547-60.
- 3. Li Z, Ge J, Yang M, et al. Vicarious traumatization in the general public, members, and non-members of medical teams aiding in COVID-19 control. *Brain Bebav Immun* 2020;88:916-9.
- Wang Z, Harold KG, Tong Y, et al. Moral injury in Chinese health professionals during the COVID-19 pandemic. Psychol Trauma 2022;14:250-7.
- Zerach G, Levi-Belz Y. Moral injury and mental health outcomes among Israeli health and social care workers during the COVID-19 pandemic: a latent class analysis approach. Eur J Psychotraumatol 2021;12:1945749.
- Lamb D, Gnanapragasam S, Greenberg N, et al. Psychosocial impact of the COVID-19 pandemic on 4378 UK healthcare workers and ancillary staff: initial baseline data from a cohort study collected during the first wave of the pandemic. Occup Environ Med 2021;78:801-8.
- Plouffe RA, Nazarov A, Forchuk CA, et al. Impacts of morally distressing experiences on the mental health of Canadian health care workers during the COVID-19 pandemic. Eur J Psychotraumatol 2021;12:1984667.
- Shanafelt T, Ripp J, Trockel M. Understanding and addressing sources of anxiety among health care professionals during the COVID-19 pandemic. JAMA 2020;323:2133-4.
- Yang Y, Lu L, Chen T, et al. Healthcare worker's mental health and their associated predictors during the epidemic peak of COVID-19. Psychol Res Behav Manag 2021;14:221-31.
- Raoofi S, Kan FP, Rafiei S, et al. Anxiety during the COVID-19 pandemic in hospital staff: systematic review plus meta-analysis. BMJ Support Palliat Care 2021 July 26 [Epub ahead of print]. doi: 10.1136/bmjspcare-2021-003125.
- Olaya B, Pérez-Moreno M, Bueno-Notivol J, et al. Prevalence of depression among healthcare workers during the COVID-19 outbreak: a systematic review and meta-analysis. J Clin Med 2021;10:3406.
- Prasad K, McLoughlin Č, Stillman M, et al. Prevalence and correlates of stress and burnout among U.S. healthcare workers during the COVID-19 pandemic: a national cross-sectional survey study. EClinical Medicine 2021; 25,100270
- Brooks SK, Dunn R, Amlôt R, et al. A systematic, thematic review of social and occupational factors associated with psychological outcomes in healthcare employees during an infectious disease outbreak. J Occup Environ Med 2018-60-249 5 7
- Siddiqui I, Aurelio M, Gupta A, et al. COVID-19: causes of anxiety and wellbeing support needs of healthcare professionals in the UK: a cross-sectional survey. Clin Med (Lond) 2021;21:66-72.
- Billings J, Seif NA, Hegarty S, et al. What support do frontline workers want? A qualitative study of health and social care workers' experiences and views of psychosocial support during the COVID-19 pandemic. PLoS One 2021;16:e0256454
- Kang B-A, Kwon S, You M, et al. Perceived sources of occupational burn-out and embitterment among front-line health workers for COVID-19 control in Gyeonggi province, South Korea: a qualitative study. Occup Environ Med 2022;79:245-52.
- San Juan NV, Aceituno D, Djellouli N, et al. Mental health and well-being of healthcare workers during the COVID-19 pandemic in the UK: contrasting guidelines with experiences in practice. BfPsych Open 2020;7:e15.
- Berkhout SG, Sheehan KA, Abbey SE. Individual- and institutional-level concerns of health care workers in canada during the COVID-19 pandemic: a qualitative analysis. JAMA Netw Open 2021;4:e2118425.
- Buckley L, Berta W, Cleverley K, et al. exploring pediatric nurses' perspectives on their work environment, work attitudes, and experience of burnout: What really matters? Front Pediatr 2022;10:851001.
- Khajuria A, Tomaszewski W, Liu Z, et al. Workplace factors associated with mental health of healthcare workers during the COVID-19 pandemic: an international cross-sectional study. BMC Health Serv Res 2021;21:262.



# Research

- Cyr S, Marcil M-J, Marin M-F, et al. Factors associated with burnout, posttraumatic stress and anxio-depressive symptoms in healthcare workers 3 months into the COVID-19 pandemic: an observational study. Front Psychiatry 2021;12:668278.
- Wanigasooriya K, Palimar P, Naumann DN, et al. Mental health symptoms in a cohort of hospital healthcare workers following the first peak of the COVID-19 pandemic in the UK. BJPsych Open 2020;7:e24.
- Munn LT, Liu T-L, Swick M, et al. Original research: Well-being and resilience among health care workers during the COVID-19 pandemic: a cross-sectional study. Am J Nurs 2021;121:24-34.
- 24. Havaei F, Ma A, Staempfli S, et al. Nurses' workplace conditions impacting their mental health during COVID-19: a cross-sectional survey study. *Healthcare (Basel)* 2021;9:84.
- Hines SE, Chin KH, Glick DR, et al. Trends in moral injury, distress, and resilience factors among healthcare workers at the beginning of the COVID-19 pandemic. Int J Environ Res Public Health 2021;18:488.
- Pollock A, Campbell P, Cheyne J, et al. Interventions to support the resilience and mental health of frontline health and social care professionals during and after a disease outbreak, epidemic or pandemic: a mixed methods systematic review. *Cochrane Database Syst Rev* 2020;11:CD013779.
- Khanji MY, Maniero C, Ng S, et al. Early and mid-term implications of the COVID-19 pandemic on the physical, behavioral and mental health of healthcare professionals: the CoPE-HCP study protocol. Front Psychol 2021:12:616280.
- Spitzer RL, Kroenke K, Williams JBW, et al. A brief measure for assessing generalized anxiety disorder: the GAD-7. Arch Intern Med 2006;166:1092-7.
- Morin CM, Belleville G, Bélanger L, et al. The Insomnia Severity Index: psychometric indicators to detect insomnia cases and evaluate treatment response. Sleep 2011;34:601-8.
- Kroenke K, Spitzer RL, Williams JB. The PHQ-9: validity of a brief depression severity measure. J Gen Intern Med 2001;16:606-13.
- Li-Sauerwine S, Rebillot K, Melamed M, et al. A 2-question summative score correlates with the Maslach Burnout Inventory. West J Emerg Med 2020;21:610-7.
- Tennant R, Hiller L, Fishwick R, et al. The Warwick-Edinburgh Mental Well-being Scale (WEMWBS): development and UK validation. Health Qual Life Outcomes 2007;5:63.
- Braun V, Clarke V. Using thematic analysis in psychology. Qual Res Psychol 2006;3:77-101.
- 34. Preti E, Di Mattei V, Perego G, et al. The psychological impact of epidemic and pandemic outbreaks on healthcare workers: rapid review of the evidence. *Curr Psychiatry Rep* 2020;22:43.
- Sconfienza C, Lindfors P, Lantz Friedrich A, et al. Social support at work and mental distress: a three-wave study of normal, reversed, and reciprocal relationships. *7 Occup Health* 2019;61:91-100.
- Mental health and psychosocial considerations during the COVID-19 outbreak [press release]. Geneva: World Health Organization; 2020 Mar. 18.
   Available: https://www.who.int/docs/default-source/coronaviruse/mental-health-considerations.pdf (accessed 2022 Jan. 5).
- How to promote wellbeing and tackle the causes of work-related mental health problems. London: Mind; 2014. Available: https://www.mind.org.uk/media -a/4662/resource3\_howtopromotewellbeingfinal.pdf (accessed 2022 Feb. 9)
- Shevlin M, McBride O, Murphy J, et al. Anxiety, depression, traumatic stress and COVID-19-related anxiety in the UK general population during the COVID-19 pandemic. BTPsych Open 2020;6:e125.

Affiliations: Wellbeing Hub (Siddiqui), Newham Training Hub; NHS NorthEast London CCG (Siddiqui); Woodgrange Medical Practice (Siddiqui); South West London and St George's Mental Health NHS

Trust (J. Gupta); William Harvey Research Institute (Collett, Godec, Maniero, Kapil, Khanji, A.K. Gupta), Queen Mary University of London; Camden & Islington Foundation Trust (McIntosh); Barnet, Enfield and Haringey Mental Health NHS Trust (Komodromos); Barts Heart Centre (Ng, Maniero, Antoniou, Kapil, Khanji, A.K. Gupta), St. Bartholomew's Hospital and The Royal London Hospital (Maniero, Khan, Kapil, A.K. Gupta), and Newham University Hospital (Khanji), Barts Health NHS Trust; National Heart and Lung Institute (A.K. Gupta), Imperial College London, London, UK

CoPE-HCP clinical investigators: Ashish Kotecha, Royal Devon and Exeter Hospital, Exeter, Devon, UK; Abhishek Kumar, Wrightington, Wigan and Leigh NHS Foundation Trust, UK; Azara Janmohamed, St. George's University Hospitals NHS Foundation Trust, London, UK; Satheesh Nair, Glan Clwyd Hospital, Betsi Cadwaladr University Health Board, Wales, UK

Contributors: Imrana Siddiqui, Jaya Gupta, Sher Ng, Carmela Maniero, Sotiris Antoniou, Rehan Khan, Vikas Kapil, Mohammed Khanji and Ajay Gupta conceived and designed the study. George Collett, Thomas Godec and Ajay Gupta organized and managed the data. Imrana Siddiqui, Jaya Gupta, George Collett, Iris McIntosh, Christina Komodromos, Thomas Godec and Ajay Gupta contributed to analysis and interpretation. Imrana Siddiqui, Jaya Gupta, George Collett, Iris McIntosh, Christina Komodromos, Thomas Godec and Ajay Gupta drafted the manuscript. All of the authors revised it critically for important intellectual content, gave final approval of the version to be published and agreed to be accountable for all aspects of the work. Imrana Siddiqui and Jaya Gupta contributed equally to this manuscript.

**Funding:** This study was funded in part by Barts Charity. The funders had no role in the study design, data collection, data analysis, data interpretation or writing of the report.

Content licence: This is an Open Access article distributed in accordance with the terms of the Creative Commons Attribution (CC BY-NC-ND 4.0) licence, which permits use, distribution and reproduction in any medium, provided that the original publication is properly cited, the use is noncommercial (i.e., research or educational use), and no modifications or adaptations are made. See: https://creativecommons.org/licenses/by-nc-nd/4.0/

**Data sharing:** Anonymized data, data dictionary and survey materials will be made available upon request. Study protocol is available at https://doi.org/10.3389/fpsyg.2021.616280.

Acknowledgements: The authors acknowledge the extensive support received from the Barts Education Academy and William Harvey Research Institute for sharing some of their resources needed to conduct this study. In particular, they wish to acknowledge the excellent contribution of Ade Alele and Amrita Ahluwalia from William Harvey Research Institute, and Julekha Khanam from Barts Health NHS Trust.

**Supplemental information:** For reviewer comments and the original submission of this manuscript, please see www.cmajopen.ca/content/11/1/E191/suppl/DC1.